

Article

How Does Offender Rehabilitation Actually Work? Exploring Mechanisms of Change in High-Risk Treated Parolees

International Journal of Offender Therapy and Comparative Criminology 2019, Vol. 63(15-16) 2672-2692 © The Author(s) 2019 Article reuse guidelines: sagepub.com/journals-permissions DOI: 10.1177/0306624X19856221 journals.sagepub.com/home/ijo



Julia A. Yesberg on Devon L. L. Polaschek²

Abstract

Offender rehabilitation is typically thought to have been successful if a higher proportion of a sample of treatment completers avoids being reconvicted for an offence than a comparison sample. Yet, this type of evaluation design tells us little about what brings about these outcomes. In this study, we test whether change in dynamic risk factors during treatment is a recidivism-reducing mechanism in a sample of high-risk offenders. We also examine the extent to which change after treatment—in the period of reentry from prison to the community—mediates this relationship. We found that although individuals made statistically significant change during treatment, this change was not significantly related to recidivism. We did, however, find tentative support for an indirect relationship between treatment change and recidivism, through change that occurred during reentry. These findings signal the importance of the reentry period for understanding how change in treatment is related to long-term outcomes.

Keywords

high-risk offenders, offender rehabilitation, reentry, risk assessment, treatment change, Violence Risk Scale, dynamic risk factors, protective factors

How do we know whether treatment has worked? Psychological treatment with offenders is typically said to have "worked" if a treatment completer avoids being convicted of a new offence in a specified follow-up period. Conversely, treatment is

Corresponding Author:

Julia A. Yesberg, Research Fellow, Jill Dando Institute of Security and Crime Science, University College London, 35 Tavistock Square, London WC1H 9EZ, UK. Email: J.Yesberg@ucl.ac.uk

¹University College London, UK

²The University of Waikato, Hamilton, New Zealand

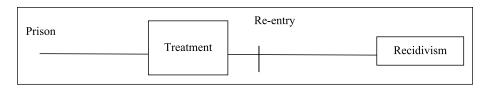


Figure 1. Typical treatment outcome evaluation.

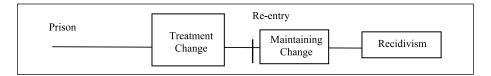


Figure 2. Model for exploring mechanisms of change.

said to have failed if the individual is reconvicted. Based on this criterion for success, research has shown offender rehabilitation *can* work: it can lead to modest reductions in recidivism (Bonta & Andrews, 2017). But whether a treatment completer somehow manages to avoid a reconviction following treatment tells us little about *how* offender rehabilitation works. This study explores possible mechanisms of change in a sample of high-risk male offenders who completed intensive prison-based rehabilitation and were released from prison onto parole.

Figure 1 depicts a typical treatment outcome evaluation. Individuals convicted of an offence enter prison and serve part of their sentence before being offered a place in a treatment programme. Depending on the type of treatment, those who complete it will spend a number of months in the programme and most will subsequently reenter the community. Some time later, the evaluator follows up on reoffending outcomes; if the rate of recidivism for treatment completers is lower than a comparison group, treatment is said to be effective.

Although not explicitly tested in typical outcome evaluations, the presumed mechanism that underlies successful treatment is the reduction of dynamic factors that cause and maintain criminal behaviour (e.g., criminal attitudes, poor emotional control; *need* principle; Bonta & Andrews, 2017). What is also assumed but not tested in typical outcome evaluations is that whatever change was made on these factors during treatment parallels what happens following treatment. In this study, we test these assumptions (see Figure 2). First, we explore whether change in dynamic risk factors during treatment is a mechanism that leads to reductions in recidivism. Then, we examine the extent to which change *after* treatment mediates this relationship.

Change in Dynamic Risk Factors as a Recidivism-Reducing Mechanism

According to prominent models of offender rehabilitation, change in dynamic risk factors is considered to be the central mechanism that explains *how* treatment works

(Bonta & Andrews, 2017). Yet little research has tested this mechanism empirically (Monahan & Skeem, 2014). Interventions that target dynamic risk factors have been shown to significantly reduce recidivism (Bonta & Andrews, 2017). Those that target multiple dynamic risk factors have shown to bring about the greatest reductions (Gendreau, French, & Taylor, 2002). These findings are usually interpreted as evidence that change in dynamic risk factors is a recidivism-reducing mechanism. But, in fact, there are *three* types of evidence needed to confirm this assumption (Kroner & Yessine, 2013). First, as above, the treatment needs to be shown to reduce recidivism. Second, participants need to demonstrate change in the factors identified and targeted during treatment. And third, the amount of change an individual makes needs to be related to their likelihood of reoffending.

Typically, participants are assessed prior to treatment on a range of areas related to their offending and then reassessed on the same variables following treatment, to determine progress. Treatment change is the most often assessed empirically using offender self-report (Polaschek, Bell, Calvert, & Takarangi, 2010) or staff-rated instruments designed specifically to measure change in dynamic risk factors over time (e.g., third- and fourth-generation instruments; Douglas & Skeem, 2005). Research using both types of instruments has found clinically and statistically significant pretreatment to posttreatment changes, in areas such as antisocial attitudes, cognitive distortions, anger expression, and impulsivity (e.g., Beggs & Grace, 2011; Hudson, Wales, Bakker, & Ward, 2002; Kingston & Olver, 2018; Lewis, Olver, & Wong, 2013; Polaschek & Dixon, 2001; Woessner & Schwedler, 2014). These findings suggest that treatment *can* alter dynamic risk factors. However, to determine whether this treatment change is a recidivism risk—reducing mechanism, research needs to demonstrate that altering these factors leads to reductions in recidivism (Kroner & Yessine, 2013).

There is surprisingly little research linking treatment change and recidivism. In Serin, Lloyd, Helmus, Derkzen, and Luong's (2013) review of the literature, only 17 of 378 studies measuring treatment change attempted to link change to recidivism, and just 10 showed a significant association between recidivism and at least one change measure. Most of the studies reviewed by Serin were based on self-report measures, suggesting an offender's own evaluations of change may not be externally valid. Furthermore, many of the studies did not control for baseline risk. Previous research has found those who are at highest risk prior to treatment have the greatest capacity to change (Beggs & Grace, 2011; Olver, Kingston, Nicholaichuk, & Wong, 2014), so the lack of a link between treatment change and recidivism could simply reflect the higher risk of the people who change the most in treatment. However, recent studies not included in Serin's review that do control for pretreatment risk—either by adding it as a covariate in the analyses or creating residualised change scores—have found little or no relationship between self-reported change and reductions in recidivism (Barnett, Wakeling, Mandeville-Norden, & Rakestrow, 2013; Kroner & Yessine, 2013; Olver et al., 2014; Woessner & Schwedler, 2014; see (Beggs & Grace, 2011; Hudson et al., 2002; for exceptions).

Research examining change in externally rated measures shows similarly inconclusive results, although some findings from this line of research are promising. In a study of 150 violent offenders with significant psychopathic personality traits, after

controlling for pretreatment levels of risk, men who made more change on the Violence Risk Scale (VRS; Wong & Gordon, 2000) during treatment were significantly less likely to reoffend on release than those who made less change (Lewis et al., 2013). Similar results have been found with the VRS: Sexual Offender Version, with both Canadian and New Zealand samples (Olver, Christofferson, Grace, & Wong, 2013; Olver et al., 2014; Olver, Wong, Nicholaichuk, & Gordon, 2007). Furthermore, in a study of forensic psychiatric patients changes in risk and protective factors were significantly related to violent recidivism at 1- and 11-year follow ups (de Vries Robbé, de Vogel, Douglas, & Nijman, 2015). Most of these studies are retrospective in design and rely on ratings made by researchers external to the treatment process (see Olver et al., 2014 for an exception). A number of studies using change ratings made by the therapists who provided the treatment have found little relationship between within-treatment change and recidivism (Barbaree, 2005; Quinsey, Khanna, & Malcolm, 1998; Seager, Jellicoe, & Dhaliwal, 2004). However, other studies using repeated measurements of dynamic risk in routine practice (e.g., during probation supervision) have found some links between changes in dynamic risk and recidivism (Cohen, Lowenkamp, & VanBenschoten, 2016; Howard & Dixon, 2013; Labrecque, Smith, Lovins, & Latessa, 2014; Vose, Smith, & Cullen, 2013).

Why is Treatment Change Rarely Related to Recidivism?

The most commonly cited explanations for the lack of association between treatment change and recidivism have to do with the measurement of treatment change (e.g., predictive validity of change measures; Mills, Loza, & Kroner, 2003; Polaschek et al., 2010), but there are a number of conceptual explanations often overlooked. One explanation relates to the way change is conceptualised in these studies and the lack of recognition of the *process* by which people change their behaviour. For example, despite measuring dynamic and malleable factors, in most treatment change studies, change is considered to be over at the end of treatment (Quinsey, Jones, Book, & Barr, 2006). Yet, we know from theories of behaviour change (e.g., the Transtheoretical Model of Change; TTM; Prochaska, DiClemente, & Norcross, 1992) that change is not a discrete event but a process of qualitatively distinct stages through which people progress. This process often involves periods of relapse back to earlier stages before permanent change is achieved (Casey, Day, & Howells, 2005).

Research that attempts to link within-treatment change to recidivism makes the assumption that (a) there is no additional change in the assessed variables following treatment or, (b) if there is, that such posttreatment change parallels the change made in treatment. However, recent research suggests behaviour change with offenders does not necessarily conform to these assumptions. In a small study of 35 life-sentenced prisoners who completed intensive treatment, we found that the direction and volume of within-treatment change on the VRS did not necessarily parallel the change made in the 6 to 12 months after treatment completion (Yesberg & Polaschek, 2014). Some men who made significant change during treatment increased their risk in the follow-up period, while another group continued to decrease their risk and a third group made

no further change. Similarly, one study found that all offenders changed in a positive direction during treatment, but after release, the scores of men who were reconvicted had returned to approximately pretreatment levels, whereas men who were not reconvicted continued to improve (Polaschek & Dixon, 2001).

Theories of desistance from crime are also relevant here. These theories suggest that desistance does not occur instantaneously, and often involves a number of false starts (Walker, Bowen, Brown, & Sleath, 2015). Desistance is thought of as a gradual process involving the interaction of multiple factors—both internal and external to the individual—that influence the transition out of crime (LeBel, Burnett, Maruna, & Bushway, 2008; Serin & Lloyd, 2009). Göbbels, Ward, and Willis' (2012) Integrated Theory of Desistance from Sexual Offending (ITDSO) suggests there are four phases in the desistance process: (a) decisive momentum (initial desistance), (b) rehabilitation (promoting desistance), (c) reentry (maintaining desistance), and (d) normalcy (maintaining desistance over a long period of time). According to the ITDSO, during the rehabilitation phase, ex-offenders reconstruct their identities, acquire strategies to successfully live a pro-social life, and overcome internal and external obstacles (e.g., dynamic risk factors). During the reentry phase, there are a number of factors that act as facilitators (e.g., high expectations and positive social capital) and barriers (e.g., lack of employment and housing) to reentry. Göbbels, Willis, and Ward (2014) write that a "successful re-entry phase facilitates the ex-offender's achievement of longterm desistance" (p. 356). The final phase of the ITDSO is an extension of the reentry phase where an ex-offender has maintained his or her commitment to change and has desisted from crime for a long period of time. Taken together, this research suggests desistance is dependent on more than whether or not an individual changes during treatment: they also need to maintain a commitment to change and manage a number of barriers and facilitators during reentry.

We know the period of reentry from prison back into the community is a particularly challenging time, and recidivism rates are at their peak (Burnett, 2009); in New Zealand, about a quarter of all high-risk parolees released into the community return to prison in the first 100 days (Nadesu, 2007). Yet, we know little about how treatment change is related to what goes on during this time, and how this may affect long-term recidivism rates. Thus, taking into account what happens during the reentry process should increase our understanding of the mechanisms by which rehabilitation leads to long-term reductions in recidivism and the achievement of desistance.

Introduction to the Current Study

Although typical outcome evaluations can tell us whether the treatment reduced subsequent rates of recidivism, they provide little information about *how*. This study tests two assumptions underlying successful treatment with a sample of high-risk offenders released onto parole in New Zealand. We have already found with this sample that treated offenders were significantly less likely to be reconvicted than men who had not undertaken treatment (Polaschek, Yesberg, Bell, Casey & Dickson, 2016). Here, we extend that research in two ways. First, we examine whether change in dynamic risk

during treatment is a mechanism that leads to reductions in recidivism. We use pretreatment and posttreatment VRS ratings and two indices of recidivism: violent reconviction and reimprisonment. Prior research has found a significant relationship between change on the VRS and recidivism (Lewis et al., 2013), but this research relied on ratings made retrospectively by researchers. One study using the VRS-SO found clinician-rated change to be predictive (Olver et al., 2014), but no equivalent study has been conducted with the VRS. Therefore, we address a gap in the literature by using VRS ratings made by the clinicians who provided the treatment (i.e., field ratings).

Then, we explore whether change during the period of reentry from prison to the community mediates the relationship between treatment change and recidivism. We use the Dynamic Risk Assessment for Offender Re-entry (DRAOR; Serin, Mailloux, & Wilson, 2012)—a measure of stable and acute dynamic risk factors and protective factors used by probation officers in the community—a to explore this relationship. The latter part of this study is particularly novel; no empirical research that we know of has examined how treatment change is related to reentry change.

Method

Sample

The sample comprised 123 men who completed an intensive treatment programme housed in one of four purpose built units throughout New Zealand's national prison system—the High-Risk Special Treatment Units (HRSTUs; see Polaschek & Kilgour, 2013 for a full description of the programme)—and were subsequently released into the community on parole between December 2010 and November 2013. The HRSTUs aim to treat about 120 high-risk violent male prisoners each year. Prisoners eligible for admission into one of the HRSTUs usually have an estimated risk of returning to prison of at least 70% within 5 years after release, are serving imprisonment sentences of at least 2 years, are over the age of 20, have a low-medium or minimum security rating, have sufficient time left on their sentence to complete the programme, and agree to be transferred to one of the units.

The HRSTUs

The treatment model of the HRSTUs provides a structured, closed-group cognitive-behavioural therapy intervention within a modified democratic therapeutic community. The core treatment programme is delivered to groups of 10 men by pairs of facilitators. Men attend group sessions for approximately 250 hours over 25 weeks and remain in the treatment unit for 10 to 12 months. Prisoners may also receive individual psychological treatment for problems that make it hard for them to fully participate in group sessions (e.g., social anxiety) and additional interventions may be provided for Māori that focus on specific cultural needs (Polaschek & Kilgour, 2013). The group sessions focus on a variety of areas including offence-supportive thinking, mood

management, problem solving, and relationships/communication (Kilgour & Polaschek, 2012). The final part of treatment focuses on preparing men for release. In addition to basic release planning (i.e., accommodation and support networks), offenders develop a personalised safety plan where they identify potential high-risk situations and develop strategies to effectively manage them.

Outcome evaluations from the HRSTUs are limited but positive overall. The most recent evaluation using a quasi-experimental design found a significant reduction in recidivism within 1 year after release for HRSTU completers (including the men in this study) compared with an equivalent comparison group (Polaschek et al., 2016). Effect sizes ranged from weak ($\Phi=.15$) for violent reconviction to moderate for breach of parole, any new criminal conviction, and reimprisonment ($\Phi=.21,.21$, and .24, respectively). These effect sizes are larger than earlier evaluations of the HRSTUs (e.g., Kilgour & Polaschek, 2012; Polaschek, 2011) and would usually be taken to indicate a noteworthy treatment effect (e.g., Bonta & Andrews, 2017).

Sample Characteristics

The 123 HRSTU completers in this sample had a mean 76% likelihood of returning to prison in the 5 years following release.³ The majority identified as Māori (63%), 31% as New Zealand European, 4% as Pasifika, and the remainder identified as Other European. Sample members ranged in age from 19 to 56 years at the time they were released from prison (M = 32 years, SD = 8 years). They had an average of 71 previous convictions (SD = 54), including 5 for violence (SD = 4.1). They were aged 16 on average at the date of their first conviction (SD = 2.1) and 19 at the date of their first violent conviction (SD = 3.0). The index offence for almost two-thirds of the sample was a violent offence.

Nine men were sentenced to life imprisonment for their index offence(s).⁴ The remaining 114 men had determinate sentence lengths, which were 4 years on average (SD=2.3). Although the programme was designed for prisoners to complete just prior to release, in reality, many HRSTU completers spend a number of months in prison after the programme, often being transferred to mainstream units throughout the national prison system as they prepare for release. The average number of days from treatment completion to release was 210 (SD=232). At the time of release, they had served an average of 4.3 years in prison (SD=4.5) and 79% were released before their sentence end date (i.e., were granted early parole), while 21% were released at the end of their sentence. The average length of parole they were to complete was 391 days (SD=217).

Measures

The VRS. The VRS (Wong & Gordon, 2000) is a 26-item staff-rated risk instrument that assesses 6 static (e.g., age at first violent offence) and 20 dynamic (e.g., criminal attitudes, impulsivity, and interpersonal aggression) risk factors, particularly designed to measure change in custodial treatment. Each item is rated prior to treatment on a

4-point scale from *completely unrelated to violence* (0) to *strongly related to violence* (3). The dynamic items considered problematic (those rated either a 2 or a 3) receive a second rating based on the offender's current level of engagement in change ("stage of change") on that item (i.e., precontemplation, contemplation, preparation, action, or maintenance) to determine the degree to which the offender currently acknowledges the risk factor as problematic and has made observable efforts to overcome it (Wong & Gordon, 2000, 2006).

Posttreatment scores are obtained by re-rating stage of change for all dynamic risk factors originally rated 2 or 3, and subtracting 0.5 points from the pretreatment score for progression through each stage of behaviour change. For this purpose, precontemplation and contemplation are considered equivalent; risk scores do not reduce if the only change on the risk factor is a shift from not acknowledging the factor (precontemplation) to acknowledging it (contemplation). For example, if an offender who received a rating of "2" for the dynamic risk factor "criminal attitudes" moved from a pretreatment stage of change rating of "precontemplation" to a posttreatment stage of change rating of "contemplation," the final risk score for this item would remain as 2. However, if the offender moved to a posttreatment rating of "preparation," 0.5 points would be subtracted from the original score, leading to a final risk score of 1.5 for this item. If the offender moved to "Action" on this item, the final risk score would reduce to 1 (Wong & Gordon, 2000). Thus, the VRS scores reflect changes in dynamic risk over time (i.e., movement from problem recognition, to initiating behaviour change, to increasing resilience of change). Previous research from New Zealand has found VRS scores to be significantly predictive of recidivism (e.g., AUC = .73; Dickson, Polaschek, & Casey, 2013).

Dynamic Risk Assessment for Offender Re-entry. The DRAOR (Serin et al., 2012) is, like the VRS, a dynamic tool, but in contrast is designed to facilitate the assessment of recidivism risk in the community and to inform case planning and risk management. The instrument comprises 19 items, divided into three subscales: stable dynamic risk factors, acute dynamic risk factors, and protective factors. Each item is rated using a three-point scoring format (0, 1, 2). A score of "0" indicates the absence of the item, a "2" indicates it is strongly present, and a "1" rating is used to indicate it is somewhat present, or the evidence is inconsistent. The items were derived from a review of the literature on violent offender risk assessment and on desistance, and theoretically organised into three subscales.

We explored the subscale structure in a previous study with a sample of high-risk offenders (Yesberg, 2015; Yesberg & Polaschek, 2015). Findings revealed four components rather than the theoretically derived three-subscale structure. The Protective subscale was identical in the new structure, but most of the acute risk factors split to form two subscales (Internal and External Acute). One original acute item loaded on the Stable subscale and one original Stable item loaded on the new External Acute subscale. This four-subscale DRAOR is presented in Figure 3 and will be used in this study. We also calculated a DRAOR total score by summing the stable and acute risk items and subtracting the protective items. Total scores range from -12 to 26; higher scores indicate greater recidivism risk.

Stable Subscale	Internal Acute Subscale	External Acute Subscale	Protective Subscale		
Peer associations	Substance abuse	Interpersonal relationships	Responsive to advice		
Attitudes towards authority	Anger/hostility	Living situation	Prosocial identity		
Impulse control	Negative mood	Employment	High expectations		
Problem-solving		Attachment with others	Costs/benefits		
Sense of entitlement			Social supports		
Opportunity/access to victims			Social control		

Figure 3. Empirically derived four-subscale DRAOR structure.

Note. The item opportunity/access to victims was an acute risk factor in the original DRAOR; the item attachment with others was originally a stable risk factor.

In New Zealand, all offenders released from prison onto parole are scored on the DRAOR multiple times during their sentence. Supervising probation officers score the DRAOR during every report-in or nontrivial contact they have with the offender. Depending on an offender's initial risk level and how long they have been on parole, the DRAOR could be administered twice weekly to fortnightly, or even at longer intervals. To score the DRAOR, probation officers use information gathered from interviews with offenders, their families or partners, treatment providers, and other external sources (e.g., police intelligence activity). DRAOR scores have been found to be predictive of recidivism in high-risk offenders (Yesberg & Polaschek, 2015), female offenders (Yesberg, Scanlan, Polaschek, Hanby, & Serin, 2015), youth (Ferguson, 2015), and a large sample of New Zealand parolees (N = 3,498; Davies, 2019; Hanby, 2013; Lloyd, 2015). Originally developed in Canada, the DRAOR has recently been implemented in other jurisdictions (e.g., Iowa; Chadwick, 2014).

Recidivism. Recidivism data were extracted from New Zealand's national conviction records database between October 2013 and September 2014. Two indices of recidivism were examined: violent reconviction and any reconviction leading to reimprisonment.⁵ We set recidivism to 1 year after release. In that time, 14% of men were convicted for violence, and 30% received a sentence of imprisonment.

Procedure

VRS ratings. Pretreatment and posttreatment VRSs rated by therapists as part of routine clinical practice were collected. In the HRSTUs, a member of the therapy staff who

has been trained in the use of the VRS completes the prereatment and posttreatment ratings using file information, staff observational data, and information gathered through interviews with the offender. To ensure the VRS was up to date at release, in addition to the therapist-rated VRSs, trained research assistants completed a third VRS for men who remained in prison for more than 6 months after the programme (n = 31). The ratings were based on information from interviews with the offender just prior to release and relevant file data (e.g., psychological reports, assessment reports prepared for Parole Board appearances, misconduct and incident reports, and results from drug tests). The rater reviewed the pretreatment and posttreatment ratings completed by therapists and re-rated stage of change for all dynamic items considered to be treatment targets (rated a 2 or 3 at pretreatment) using new information collated from the date men's posttreatment VRS was completed until the date they were released from prison. Therefore, all sample members had a VRS based on prerelease information and either one or two additional VRSs completed by therapists and research assistants as they progressed through their prison sentence to release.

No interrater reliability data were available for the VRSs scored in therapy; they are subjected to scrutiny from clinical supervisors during their completion. The VRSs completed by the research assistants were subject to interrater reliability as part of a larger research project. Overall, interrater reliability was "almost perfect" for the static items (Landis & Koch, 1977): $\kappa = 0.97$, p < .001, and very good for the dynamic items: $\kappa = 0.89$, p < .001, and stage of change: $\kappa = 0.88$, p < .001. Item Kappas ranged between 0.63 and 1.00.

DRAOR ratings. DRAOR scores completed by probation officers in routine parole practice were extracted from electronic offender records. As the DRAOR was used in this study to measure change during reentry, we isolated for analysis the first and last scores within the first 100 days of release. On average, the first rating was made 1.7 days after release (SD=3.2) and the last rating 87 days after release (SD=18.8). We calculated net change scores by subtracting the last rating within 100 days from the first rating following release. No interrater reliability data were available for the DRAOR.

Results

First, we test whether change on the VRS during treatment is related to a reduction in recidivism. Recall that previous research has found that the HRSTUs significantly reduce rates of recidivism (Polaschek et al., 2016). The two additional findings needed to determine whether treatment change is a recidivism-reducing mechanism are that (a) offenders change during treatment and (2) change is related to recidivism. The second part of the results explores the additional influence of change during the reentry period.

How Much Change Occurs During Treatment?

Pretreatment and posttreatment VRS scores are presented in Table 1, along with change scores.⁶ Using Wong and Gordon's (2006) recommendation of a VRS total

VRS measure	Pretrea	tment	Posttreatment			
	M (SD)	Range	M (SD)	Range		
Static	12.9 (2.5)	6-17	12.8 (2.5)	6-17		
Dynamic	42.4 (7.0)	21-53	37.6 (7.0)	18-52.5		
Total	55.3 (7.8)	29-69	50.5 (7.9)	26.5-65.5		
Stage of change ^a	2.0 (.48)	1.1-4	2.8 (.48)	1.3-4.1		
		Treatmer	nt change			
Dynamic total	4.6 (2.6)	0 to 13.5				

Table 1. Descriptive Statistics for Pretreatment and Posttreatment VRS Scores and Change Scores.

score of 50 as a cut-off to indicate a high-risk group, 99 men (79%) were considered at high risk of violent reoffending, prior to treatment. The mean pretreatment VRS dynamic scale score of 42.4 (SD=7.0) indicates that, on average, each dynamic item was given a rating of 2.1, identifying that item as sufficiently strongly related to violence to be a worthwhile treatment target. The most common treatment targets (items rated 2 or 3) were *violent lifestyle, criminal attitudes, criminal peers, released to high-risk situations, violence cycle*, and *cognitive distortion*. Stage of change scores, in addition to providing anchors for measuring progress, indicate current level of engagement in change. Prior to beginning treatment, for those items rated 2 or 3, men were at the Contemplation stage of change on average. A rating of Contemplation indicates the offender acknowledges the problem area but has made no behavioural steps to address it.

Posttreatment dynamic scale scores were significantly lower than the pretreatment scores, t(122) = 19.27, p < .001, d = 0.69, 95% confidence interval (CI) = [-0.55 to 1.92], suggesting that men made statistically significant change during treatment. Treatment change scores were computed by subtracting the posttreatment VRS dynamic score from the pretreatment VRS dynamic score, based on the method outlined in the VRS manual (Wong & Gordon, 2000). As Table 1 shows, men in the sample had changed an average of 4.6 points (range: 0-13.5), which is equivalent to a single-stage shift on nine dynamic risk factors. At the end of treatment, men's average stage of change per treatment target was nearing Preparation. There was a small but significant correlation between men's pretreatment dynamic score and the amount of change they made (r = .22, p = .017), indicating that the higher their dynamic risk score prior to treatment, the more change they made during the programme.

 $^{^{3}}$ For these analyses stage of change was coded as follows: I = precontemplation, 2 = contemplation, 3 = preparation, 4 = action, and 5 = maintenance. For all dynamic items rated 2 or 3, the stage of change for those items was averaged. Note that this scale differs from the scale used to obtain change scores. In the latter, precontemplation and contemplation are scored as equivalent (Wong & Gordon, 2000).

Table 2. Logistic Regressions of Treatment Change Predicting Recidivism Controlling for Pretreatment Static and Dynamic Risk.

		Violent conviction						
		B (SE)	Wald	e ^B	95% CI			
Block I	VRS static	.18 (.11)	2.66	1.201	[.96, 1.50]			
Block 2	VRS static	.19 (.11)	2.83	1.207	[.97, 1.50]			
	Treatment change	14 (.II)	1.68	.869	[.70, 1.07]			
Block I	VRS dynamic	.06 (.04)	1.75	1.057	[.97, 1.15]			
Block 2	VRS dynamic	.07 (.04)	2.48	1.068	[.98, 1.16]			
	Treatment change	16 (.10)	2.25	.855	[.70, 1.05]			
		Reimprisonment						
		B (SE)	Wald	e ^B	95% CI			
Block I	VRS static	.26 (.09)	8.44**	1.299	[1.09, 1.55]			
Block 2	VRS static	.26 (.09)	8.61**	1.302	[1.09, 1.55]			
	Treatment change	07 (.08)	.815	.931	[.80, 1.09]			
Block I	VRS dynamic	.01 (.03)	.23	1.014	[.96, 1.07]			
Block 2	VRS dynamic	.02 (.03)	.47	1.020	[.96, 1.08]			
	Treatment change	07 (.08)	.86	.931	[.80, 1.08]			

Note. Significant values are highlighted in bold. VRS = Violence Risk Scale.

Is Treatment Change Related to Recidivism?

During the first year in the community, 14% of offenders were convicted for a new violent offence, and 30% received a new sentence of imprisonment. Logistic regression was used to examine the relationship between treatment change and recidivism, statistically controlling for pretreatment levels of static and dynamic risk (VRS). The dependent variable was recidivism (violent conviction or reimprisonment within 1 year). The pretreatment VRS score (static or dynamic) was entered as a covariate in the first block followed by the treatment change score in the second block. The VRS static score predicted reimprisonment, chi-square (1, N = 123) = 10.38, p = .001, but not reconviction for violence: chi-square (1, N = 123) = 3.19, p = .074. Conversely, the VRS dynamic score predicted neither reconviction for violence: chi-square (1, N = 123) = 1.93, p = .165, nor reimprisonment, chi-square (1, N = 123) = .37,p = .542. As shown in Table 2, treatment change did not significantly predict either type of recidivism outcome when added into the models, suggesting that after controlling for pretreatment levels of risk, the amount of change an offender made in treatment was not significantly related to his likelihood of recidivism. Note, however, that the relationships were in the predicted direction (i.e., regression coefficient values were negative and suggest more change was associated with lower rates of recidivism).

^{.10. &}gt; q**

	Initial	Last	Change				
	M (SD)	M (SD)	M (SD)	t(121)	Þ	d	95% CI
Stable	6.80 (2.24)	6.66 (2.60)	.14 (1.75)	.88	.382	.06	[34, .52]
Internal acute	1.67 (1.34)	1.10 (1.26)	.58 (1.60)	4.02	<.001	.44	[.20, .66]
External acute	4.16 (1.23)	3.76 (1.35)	.41 (1.09)	4.16	<.001	.31	[.09, .55]
Protective	5.91 (1.75)	6.43 (2.20)	52 (I.73)	-3.36	.001	26	[–.57, .13]
DRAOR total (risk-protective)	6.70 (4.58)	5.08 (5.66)	1.57 (4.26)	4.06	<.001	.32	[49, 1.32]

Table 3. Means and Standard Deviations for DRAOR Subscale Total and Average Item

Note. DRAOR = Dynamic Risk Assessment for Offender Re-entry.

Change During Reentry as a Mediator

Next, using the DRAOR, we explored the additional influence of change during reentry. In other words, we asked whether change that occurs after treatment—and in this case, after an offender has re-entered the community—can explain the lack of significant relationship between treatment change and recidivism. Recall that DRAOR change scores were calculated by subtracting from the first score, the last score within 100 days of release. Means and standard deviations for the first and last DRAOR scores (and net change scores) are presented in Table 3; higher scores on the three risk subscales indicate greater risk, whereas higher scores on the Protective subscale indicate greater protection. As shown in the table, all subscales changed during reentry; risk scores decreased and protective scores increased. Change on all subscales was significant except for the Stable subscale.

To explore whether change during reentry mediated the relationship between treatment change and recidivism, regression models were tested using the procedure outlined by Hayes (2017). In all regressions, pretreatment VRS dynamic scores and initial DRAOR scores were controlled for. Men were excluded if their first reoffence leading to reconviction occurred in the first 100 days after release and before their last DRAOR score. For violent reconviction, the sample size dropped to 120 because three men reoffended violently before the date of their last DRAOR score; for reimprisonment, the sample size dropped to 112 because the date of the offence that led to imprisonment was before the last DRAOR score for 11 men.

Regression coefficients and significance values are presented in Table 4. The first regression models (Ordinary Least Squares) tested the relationship between the predictor variable (X) and the potential mediators (M). Treatment change significantly predicted change on the Stable, Internal Acute, and Protective subscales, and the DRAOR total score; it did not predict change on the External Acute subscale. These results suggest that men who made more change in treatment went on to make more change during reentry (i.e., reduced risk and increased protective factors). The second regression models (logistic) included the predictor variable (X) and potential

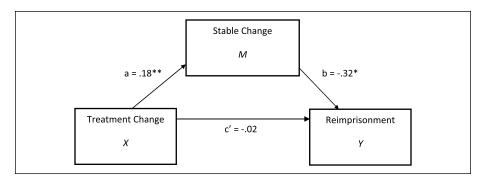


Figure 4. The relationship between treatment change and recidivism as mediated by Stable change.

mediators (M) as predictors of recidivism (Y). Only one potential mediator was significantly independently predictive of recidivism: change on the Stable subscale predicted reimprisonment (see Figure 4). The bootstrap CIs derived from 500 samples indicated that the indirect effect coefficient was statistically significant, b = -.06, SE = .03, 95% CI = [-.13, -.01].

Discussion

Understanding how treatment works is crucial for designing and delivering the most effective programmes. Research evaluating offender rehabilitation has established that treatment *can* reduce recidivism, but less research has directly explored what brings about these reductions. This study tested two assumptions underlying effective offender rehabilitation. First, we examined whether change in dynamic risk factors is a mechanism that brings about reductions in recidivism (*need* principle; Bonta & Andrews, 2017). We found that although offenders made statistically significant change on the VRS during treatment, the amount of change they made was not significantly related to their subsequent rates of recidivism, even after controlling for pretreatment levels of static and dynamic risk.

This finding is mainly in line with the empirical literature as a whole but is at odds with research using the same instrument. Studies using both the VRS and the VRS-SO have found significant associations between within-treatment change and subsequent rates of violent and sexual recidivism, respectively (Lewis et al., 2013; Olver et al., 2014; Olver et al., 2007). The findings with the VRS-SO have also been replicated with a sample of child sex offenders who completed a sex offender treatment programme in New Zealand, similar to the HRSTUs (Beggs & Grace, 2011; Olver et al., 2013). There are a couple of key differences between the current study and the other VRS change studies. First, this study used ratings made by clinicians in routine practice whereas most other change studies were retrospective in design: researchers made ratings from file information after treatment had been completed. Although

Table 4. Regression Coefficients for Mediation Analyses of Indirect Effects.

		Stable change (M)				Violent conviction (Y)				Reimprisonment (Y)			
		Coeff.	SE	Þ		Coeff.	SE	Þ		Coeff.	SE	Þ	
Treatment change (X)	а	.18	.06	.003	c'	12	.11	.286	c'	02	.08	.783	
Stable change (M)			_	_	Ь	26	.16	.104	Ь	32	.13	.014	
Constant	i_m	.33	.96	.729	i_y	-3.76	1.97	.057	i _y	-1.74	1.32	.186	
		Internal Acute change (M)				Violent conviction (Y)				Reimpri	Reimprisonment (Y)		
		Coeff.	SE	Þ		Coeff.	SE	Þ		Coeff.	SE	Þ	
Treatment change (X)	а	.11	.04	.012	c'	13	.11	.226	c'	04	.08	.615	
Internal Acute change (M)		_	_	_	Ь	23	.20	.269	Ь	30	.16	.070	
Constant	i _m	32	.68	.644	İ _y	-3.99	1.90	.036	İ _y	-1.30	1.26	.300	
		External Acute change (M)				Violent conviction (Y)				Reimprisonment (Y)		t (Y)	
		Coeff.	SE	Þ		Coeff.	SE	Þ		Coeff.	SE	Þ	
Treatment change (X)	а	.06	.04	.104	c'	12	.10	.224	c'	08	.08	.304	
External Acute change (M)		_	_	_	Ь	54	.29	.064	Ь	.06	.20	.774	
constant	i _m	19	.60	.755	i_y	-4.24	2.02	.036	i _y	-2.65	1.35	.050	
		Protective change (M)				Violent conviction (Y)				Reimprisonment (Y)			
		Coeff.	SE	Þ		Coeff.	SE	Þ		Coeff.	SE	Þ	
Treatment change (X)	а	15	.06	.013	c'	14	.11	.204	c'	07	.08	.398	
Protective change (M)		_	_	_	Ь	.09	.16	.557	Ь	.05	.12	.660	
Constant	i _m	-2.5 I	1.22	.042	İ _y	-4.25	2.40	.077	i _y	73	1.56	.642	
		DRAOR total change (M)				Violent conviction (Y)				Reimprisonment (Y)		t (Y)	
		Coeff.	SE	Þ		Coeff.	SE	Þ		Coeff.	SE	Þ	
Treatment change (X)	а	.49	.14	<.001	c'	09	.11	.390	c'	03	.08	.673	
DRAOR Total change (M)		_	_	_	Ь	12	.07	.071	Ь	09	.05	.076	
Constant	i _m	3.16	2.31	.174	i_y	-3.88	1.96	<.05	i _y	91	1.25	.466	

Note. The pretreatment VRS and initial DRAOR scores were both controlled for in these analyses. Significant values are highlighted in bold. $DRAOR = Dynamic\ Risk\ Assessment\ for\ Offender\ Re-entry,\ VRS = Violence\ Risk\ Scale.$

clinician-rated measures have been shown to be valid predictors of recidivism, there may still be biases associated with using clinician ratings of *change* because of their close involvement with the offenders' treatment (Seto, 2003). One study conducted prospectively using clinician-rated VRS-SO assessments did find a significant relationship between change and recidivism (Olver et al., 2014), which is at odds with the present findings.

Other differences between this study and the other VRS change studies include a smaller sample size, a shorter follow-up time, and lower base rates of recidivism (14% base rate of violent recidivism in this study compared to a 46% base rate in the Lewis et al. study): all variables that impact on a study's ability to detect significant differences (i.e., statistical power). In addition, if we compare the effect sizes of this study with the previous VRS change studies, they are actually remarkably similar ($e^{B} = .91-.92$ in Lewis et al. vs .86-.93 in this study), suggesting the possibility that Type II errors are present.

Nonetheless, there are some conceptual issues with attempting to link treatment change with long-term recidivism outcomes. One issue is that we are effectively treating treatment change as a static predictor. As Quinsey et al. (2006) wrote, "although change in the prerelease period can be measured and related to postrelease outcome, this change is nevertheless over at the time the follow-up period begins" (p. 1540). We know from theories of behaviour change (e.g., the TTM, Prochaska et al., 1992) and the desistance literature (Göbbels et al., 2012) that change is a *process* of stages and that people often experience relapse back to earlier stages of change before lasting change is achieved. Thus, the lack of a significant relationship between treatment change and recidivism could simply be due to the fact that we are missing change that occurs in the follow-up period. The second part of this study explored whether postrelease change (i.e., change measured during reentry) *mediates* the relationship between treatment change and recidivism; no research that we know of has asked this question before.

We found, first, that treatment change was related to change during reentry (i.e., a decrease in risk factors and an increase in protective factors). Second, we found tentative support for an indirect relationship between treatment change and recidivism through change on dynamic risk factors during reentry. Men who made more change in treatment made more change on stable dynamic risk during reentry, which was in turn related to lower rates of reimprisonment. Whether the change individuals made during reentry was a continuation of the change made in treatment is unclear because change across the two time intervals was measured with different instruments. However, the results certainly suggest that change is not over at the point of release and that exploring what happens during reentry may lead to a more complete understanding of the process by which offenders change their behaviour and desist from crime.

One major limitation to this study is that we did not include a comparison group who were measured on the same variables over a similar period of time. As a result, it is unclear whether the programme caused the change in risk as opposed to some other variable, such as repeated assessment or regression to the mean (Monahan & Skeem, 2014). Future research should include a comparison group to determine if what we assume to be treatment effects is actually brought about by the programme. This study suffered from low statistical power, especially with regards to sample size and recidivism base rates. Furthermore, limiting our sample to high-risk offenders constrained the amount of variability in the predictor variables (VRS and DRAOR, both risk instruments), which could explain their poor predictive validity.

Future research should take a more sophisticated approach to measuring change, especially when using an instrument like the DRAOR, which does not include a theoretical model for measuring change. Subtracting one score from another does not provide any information regarding rates of change or fluctuations in change that may occur during a follow-up period. Although we used this approach in this study to be comparable to the overall change measured during treatment, for an instrument like the DRAOR—which incorporates acute dynamic risk factors and is designed for multiple measurements—the net change score is a rather crude indicator of the progress an offender may have made during reentry. Future research could adopt longitudinal designs with multiple assessment points and use more sophisticated statistical techniques to examine rates of change over time, such as growth curve analysis or multilevel modelling approaches (see Polaschek & Yesberg, 2018). Additional qualitative research should also be conducted to explore offenders' experiences of the change process, and whether the reentry period helps or hinders desistance.

In summary, findings from this study suggest that to better understand how treatment works to reduce recidivism and facilitate desistance, outcome evaluations should focus not only on the amount of change an individual makes in treatment but also the extent to which this change continues after release. This study tentatively signals the importance of the reentry period for understanding how change in treatment is related to long-term outcomes. Further explorations into mechanisms of change in offender rehabilitation are needed to ensure we are designing and delivering the most effective programmes.

Acknowledgments

The authors are grateful to the New Zealand Department of Corrections for supporting the research and access to data, the Victoria University of Wellington Scholarships Committee for the first author's Doctoral Scholarship, and to Professor Garth Fletcher for his help with the analysis for this paper.

Declaration of Conflicting Interests

The author(s) declared no potential conflicts of interest with respect to the research, authorship, and/or publication of this article.

Funding

The author(s) received no financial support for the research, authorship, and/or publication of this article.

Notes

 Although, technically, without a measure of change over time for a control group, we cannot determine whether the change was brought about by the programme (Monahan & Skeem, 2014).

- 2. New Zealand legislation requires that all those released after 2 or more years in prison will be subject to postrelease supervision (i.e., parole) of at least 6 months. While on parole, offenders must report regularly to their probation officer as well as adhering to a number of standard and/or special conditions (e.g., reside at an approved address, no contact with any victims, or antisocial associates).
- 3. Based on the static risk instrument used by the New Zealand Department of Corrections: the RoC*RoI (Bakker, Riley, & Malley, 1999). The RoC*RoI is expressed as a probability and represents an offender's estimated risk of reconviction leading to reimprisonment over 5 years in the community. RoC*RoI scores range from 0 (*low*) to 1.0 (*very high*).
- 4. In New Zealand, life-sentences can be imposed for murder, manslaughter, or Class A drug dealing. Life-sentenced prisoners must serve a minimum period of 10 years, or 17 years in more severe cases, before they can be considered for parole; in the community they remain on parole for life and can be recalled to prison at any time.
- 5. Breaches of parole and any reconviction were also examined but the VRS failed to predict these outcomes; for space considerations, they are not reported here.
- 6. Recall that "post-treatment" scores were updated for 31 men who remained in prison for more than 6 months after the programme.

ORCID iD

Julia A. Yesberg https://orcid.org/0000-0002-8511-321X

References

- Bakker, L., Riley, D., & O'Malley, J. (1999). Risk of reconviction: Statistical models predicting four types of re-offending. Wellington, New Zealand: Department of Corrections Psychological Service.
- Barbaree, H. E. (2005). Psychopathy, treatment behavior, and recidivism: An extended follow-up of Seto and Barbaree. *Journal of Interpersonal Violence*, 20, 1115-1131.
- Barnett, G. D., Wakeling, H., Mandeville-Norden, R., & Rakestrow, J. (2013). Does change in psychometric test scores tell us anything about risk of reconviction in sexual offenders? *Psychology, Crime & Law*, 19, 85-110.
- Beggs, S. M., & Grace, R. C. (2011). Treatment gain for sexual offenders against children predicts reduced recidivism: A comparative validity study. *Journal of Consulting and Clinical Psychology*, 79, 182-192.
- Bonta, J., & Andrews, D. A. (2017). *The psychology of criminal conduct* (6th ed.). New York, NY: Routledge.
- Burnett, R. (2009). Post-corrections reintegration: Prisoner resettlement and desistance from crime. In J. R. Adler & J. M. Gray (Eds.), *Forensic psychology: Concepts, debates, and practice* (2nd ed., pp. 508-528). Devon: Willan.
- Casey, S., Day, A., & Howells, K. (2005). The application of the transtheoretical model to offender populations: Some critical issues. *Legal and Criminological Psychology*, 10, 157-171.
- Chadwick, N. (2014). Validating the Dynamic Risk Assessment for Offender Re-entry (DRAOR) in a sample of U.S. probationers and parolees (Unpublished Doctoral thesis). Ottawa, Ontario: Carleton University.

- Cohen, T. H., Lowenkamp, C. T., & VanBenschoten, S. W. (2016). Examining changes in offender risk characteristics and recidivism outcomes: A research summary. *Federal Probation Journal*, 80, 57-65.
- Davies, S. T. (2019). An investigation of how change in dynammic risk and protective factors affects the prediction of imminent criminal recidivism (Unpublished Doctoral thesis). Victoria University of Wellington, Wellington, New Zealand.
- de Vries Robbé, M., de Vogel, V., Douglas, K. S., & Nijman, H. L. I. (2015). Changes in dynamic risk and protective factors for violence during inpatient psychiatric treatment: Predicting reductions in postdischarge community recidivism. *Law and Human Behavior*, 39, 53-61.
- Dickson, S. R., Polaschek, D. L., & Casey, A. R. (2013). Can the quality of high-risk violent prisoners' release plans predict recidivism following intensive rehabilitation? A comparison with risk assessment instruments. *Psychology, Crime & Law*, 19, 371-389.
- Douglas, K. S., & Skeem, J. L. (2005). Violence risk assessment: Getting specific about being dynamic. American Psychological Association, 11, 347-383.
- Ferguson, A. (2015). An age-old issue: Evaluating the applicability of adult criminal risk assessment tools for use with youth offenders (Unpublished Masters thesis). Wellington, New Zealand: Victoria University of Wellington.
- Gendreau, P., French, S., & Taylor, A. (2002). What works (what doesn't work)-revised 2002: The principles of effective correctional treatment. Saint John, Canada: University of New Brunswick.
- Göbbels, S., Ward, T., & Willis, G. M. (2012). An integrative theory of desistance from sex offending. *Aggression and Violent Behavior*, 17, 453-462.
- Göbbels, S., Willis, G. M., & Ward, T. (2014). Current re-entry practices in sex offender treatment programmes: desistance facilitating or hindering? *Journal of Sexual Aggression*, 20, 354-366.
- Hanby, L. (2013). A longitudinal study of dynamic risk, protective factors and criminal recidivism: Change over time and the impact of assessment timing (Unpublished Doctoral thesis). Carleton University, Ottawa, Ontario, Canada.
- Hayes, A. F. (2017). *Introduction to mediation, moderation, and conditional process analysis: A regression-based approach* (2nd ed.). New York, NY: Guilford Publications.
- Howard, P. D., & Dixon, L. (2013). Identifying change in the likelihood of violent recidivism: Causal dynamic risk factors in the OASys violence predictor. *Law and Human Behavior*, 37, 163-174.
- Hudson, S. M., Wales, D. S., Bakker, L., & Ward, T. (2002). Dynamic risk factors: The Kia Marama evaluation. Sexual Abuse: A Journal of Research and Treatment, 14, 103-119.
- Kilgour, T. G., & Polaschek, D. L. L. (2012). *Breaking the cycle of crime: Special Treatment Unit Evaluation Report*. Wellington, New Zealand: Department of Corrections.
- Kingston, D. A., & Olver, M. E. (2018). Psychometric examination of treatment change among mentally disordered offenders: A risk-needs analysis. *Criminal Justice and Behavior*, 45, 153-172.
- Kroner, D. G., & Yessine, A. K. (2013). Changing risk factors that impact recidivism: In search of mechanisms of change. *Law and Human Behavior*, *37*, 321-336.
- Labrecque, R. M., Smith, P., Lovins, B. K., & Latessa, E. J. (2014). The importance of reassessment: How changes in the LSI-R risk score can improve the prediction of recidivism. *Journal of Offender Rehabilitation*, 53, 116-128.
- Landis, J. R., & Koch, G. G. (1977). The measurement of observer agreement for categorical data. *Biometrics*, 33, 159-174.

LeBel, T. P., Burnett, R., Maruna, S., & Bushway, S. (2008). The "Chicken and Egg" of subjective and social factors in desistance from crime. *European Journal of Criminology*, 5, 131-159.

- Lewis, K., Olver, M. E., & Wong, S. C. P. (2013). The Violence Risk Scale: Predictive validity and linking changes in risk with violent recidivism in a sample of high risk offenders with psychopathic traits. *Assessment*, 50, 150-164.
- Lloyd, C. (2015). Can a dynamic risk instrument make short-term predictions in real-time? Developing a framework for testing proximal assessment of offender recidivism risk during re-entry (Unpublished Doctoral thesis). Carleton University, Ottawa, Ontario, Canada.
- Mills, J. F., Loza, W., & Kroner, D. G. (2003). Predictive validity despite social desirability: Evidence for the robustness of self-report among offenders. *Criminal Behavior and Mental Health*, 13, 140-150.
- Monahan, J., & Skeem, J. L. (2014). Risk redux: The resurgence of risk assessment in criminal sanctioning. *Federal Sentencing Reporter*, 26, 158-166.
- Nadesu, A. (2007). Reconviction patterns of released prisoners: A 36-months follow-up analysis. Wellington, NZ: Department of Corrections.
- Olver, M. E., Christofferson, S. M. B., Grace, R. C., & Wong, S. C. (2013). Incorporating change information into sexual offender risk assessments using the Violence Risk Scale– Sexual offender version. Sexual Abuse: A Journal of Research and Treatment, 26, 472-499.
- Olver, M. E., Kingston, D. A., Nicholaichuk, T. P., & Wong, S. C. P. (2014). A psychometric examination of treatment change in a multisite sample of treated Canadian federal sexual offenders. *Law and Human Behavior*, *38*, 554-559.
- Olver, M. E., Wong, S. C. P., Nicholaichuk, T., & Gordon, A. (2007). The validity and reliability of the Violence Risk Scale-Sexual offender version: Assessing sex offender risk and evaluating therapeutic change. *Psychological Assessment*, 19, 318-329.
- Polaschek, D. L. L. (2011). High-intensity rehabilitation for violent offenders in New Zealand: Reconviction outcomes for high- and medium-risk prisoners. *Journal of Interpersonal Violence*, 26, 664-682.
- Polaschek, D. L. L., Bell, R. K., Calvert, S. W., & Takarangi, M. K. T. (2010). Cognitive-behavioral rehabilitation of high-risk violent offenders: Investigating treatment change with explicit and implicit measures of cognition. *Applied Cognitive Psychology*, 24, 437-449.
- Polaschek, D. L. L., & Dixon, B. G. (2001). The violence prevention project: The development and evaluation of a treatment program for violent offenders. *Psychology, Crime & Law*, 7, 1-23.
- Polaschek, D. L. L., & Kilgour, T. G. (2013). New Zealand's special treatment units: The development and implementation of intensive treatment for high-risk male prisoners. *Psychology, Crime & Law*, 19, 511-526.
- Polaschek, D. L. L, & Yesberg, J. A. (2018). High-risk violent prisoners' patterns of change on parole on the DRAOR's dynamic risk and protective factors. *Criminal Justice and Behavior*, 4, 5340-5363.
- Polaschek, D. L. L., Yesberg, J. A., Bell, R. K., Casey, A. R., & Dickson, S. R. (2016). Intensive psychological treatment of high-risk violent offenders: Outcomes and pre-release mechanisms. *Psychology, Crime & Law*, 22, 344-365.
- Prochaska, J. O., DiClemente, C. C., & Norcross, J. C. (1992). In search of how people change: Applications to the addictive behaviors. *American Psychologist*, 47, 1102-1114.
- Quinsey, V. L., Jones, G. B., Book, A. S., & Barr, K. N. (2006). The dynamic prediction of antisocial behavior among forensic psychiatric patients: A prospective field study. *Journal* of *Interpersonal Violence*, 21, 1539-1565.

- Quinsey, V. L., Khanna, A., & Malcolm, P. B. (1998). A retrospective evaluation of the regional treatment centre sex offender treatment program. *Journal of Interpersonal Violence*, 13, 621-644.
- Seager, J. A., Jellicoe, D., & Dhaliwal, G. K. (2004). Refusers, dropouts, and completers: Measuring sex offender treatment efficacy. *International Journal of Offender Therapy and Comparative Criminology*, 48, 600-612.
- Serin, R. C., & Lloyd, C. D. (2009). Examining the process of offender change: The transition to crime desistance. *Psychology, Crime & Law*, 15, 347-364.
- Serin, R. C., Lloyd, C. D., Helmus, L., Derkzen, D. M., & Luong, D. (2013). Does intraindividual change predict offender recidivism? Searching for the Holy Grail in assessing offender change. Aggression and Violent Behavior, 18, 32-53.
- Serin, R. C., Mailloux, D. L., & Wilson, N. J. (2012). The Dynamic Risk Assessment of Offender Re-entry (DRAOR), New Zealand adaptation. Unpublished user manual. Ottawa, Ontario: Carleton University.
- Seto, M. C. (2003). Interpreting the treatment performance of sex offenders. In A. Matravers (Ed.), *Sex offenders in the community* (pp. 125-143). London, England: Routledge.
- Vose, B., Smith, P., & Cullen, F. T. (2013). Predictive validity and the impact of change in total LSI-R score on recidivism. *Criminal Justice and Behavior*, 40, 1383-1396.
- Walker, K., Bowen, E., Brown, S., & Sleath, E. (2015). Desistance from intimate partner violence: A conceptual model and framework for practitioners for managing the process of change. *Journal of Interpersonal Violence*, 30, 2726-2750.
- Woessner, G., & Schwedler, A. (2014). Correctional treatment of sexual and violent offenders therapeutic change, prison climate, and recidivism. *Criminal Justice and Behavior*, 41, 862-879.
- Wong, S. C. P., & Gordon, A. E. (2000). The Violence Risk Scale. Unpublished manuscript. Canada: University of Saskatchewan.
- Wong, S. C. P., & Gordon, A. E. (2006). The validity and reliability of the Violence Risk Scale: A treatment-friendly violence risk assessment tool. *Psychology, Public Policy, and Law,* 12, 279-309.
- Yesberg, J. A. (2015). Exploring mechanisms of change in the rehabilitation of high-risk offenders (Unpublished Doctoral thesis). Victoria University of Wellington, Wellington, New Zealand.
- Yesberg, J. A., & Polaschek, D. L. L. (2014). Using information from the Violence Risk Scale to understand different patterns of change: An exploratory investigation of intensively treatment life-sentenced prisoners. *Journal of Interpersonal Violence*, 29, 2991-3013.
- Yesberg, J. A., & Polaschek, D. L. L. (2015). Assessing dynamic risk and protective factors in the community: Examining the validity of the dynamic risk assessment for offender reentry. *Psychology, Crime, & Law, 21*, 88-99.
- Yesberg, J. A., Scanlan, J. M., Polaschek, D. L. L., Hanby, L., & Serin, R. C. (2015). Predicting women's recidivism: Validating a dynamic community-based "gender-neutral" tool. *Probation Journal*, 62, 33-48.